


## Planner & Practitioner Guide







© The State of Victoria Department of Environment, Land, Water and Planning 2019



This work is licensed under a Creative Commons Attribution 4.0 International licence. You are free to re-use the work under that licence, on the condition that you credit the State of Victoria as author. The licence does not apply to any images, photographs or branding, including the Victorian Coat of Arms, the Victorian Government logo and the Department of Environment, Land, Water and Planning (DELWP) logo. To view a copy of this licence, visit creativecommons.org/licenses/by/4.0/

Published by Department of Environment, Land, Water and Planning 1 Spring Street Melbourne Victoria 3000 Australia Telephone (03) 9208 3333 Published September 2014; updated July 2017; updated March 2018; December 2018; January 2019

#### Disclaimer

This publication may be of assistance to you but the State of Victoria and its employees do not guarantee that the publication is without flaw of any kind or is wholly appropriate for your particular purposes and therefore disclaims all liability for any error, loss or other consequence which may arise from you relying on any information in this publication.

#### Accessibility

ISBN 978-1-922250-20-9 (pdf)

If you would like to receive this publication in an alternative format, please telephone the DELWP Customer Service Centre on 136 186, or email <a href="mailto:customer.service@delwp.vic.gov.au">customer.service@delwp.vic.gov.au</a>, or via the National Relay Service on 133 677, <a href="mailto:www.relayservice.com.au">www.relayservice.com.au</a>. This document is also available on the internet at <a href="www.planning.vic.gov.au">www.planning.vic.gov.au</a>

#### Contents

Introduction 4
VicSmart – a faster permit process 6
Figure 1: The two permit processes6
Key features of VicSmart7
Differences between the two permit processes8
Legislative framework for VicSmart9
The Planning and Environment Act 19879
The Planning and Environment Regulations 20159
The VicSmart planning provisions 10
The VicSmart planning provisions10
Classes of VicSmart application10
Information and assessment criteria11
Identifying a VicSmart application 12
When is an application a VicSmart application?12
Summary of VicSmart classes of application12
Local VicSmart classes of application19
Understanding the VicSmart permit triggers 20
Do the VicSmart planning provisions trigger a permit?20
What happens if a proposal falls into more than one class of VicSmart application?20
What happens if a permit trigger is not classed as VicSmart?20
Can an application with multiple permit triggers be split?20
The VicSmart permit process 21
Pre-application 22
Pre-application discussions 22
VicSmart checklists 22
Submitting an application 23
What information must be submitted with an application? 23
Is there a different fee for VicSmart applications?23
Registering the application 24
The planning register24
Reporting VicSmart applications 24
Information requirements 25
What does a council officer do if the submitted information is inadequate?25
How does a formal request for further information affect the time an applicant can lodge a review against failure to decide?25
Can a VicSmart application lapse?26
Can an applicant seek an extension of the time to provide information?26

How are disputes about information requests resolved?	
Must a certificate of title be provided?	20
What if there is a registered restrictive covenant on the land?	26
What if there is a section 173 agreement or encumbranc other than a registered restrictive covenant on the land	
Referrals	
How are referrals dealt with?	27
Notice to referral authority of permits, notices of decisio and refusals	
Internal referrals	27
Assessing the application	_28
What matters can be considered?	28
Can a VicSmart application be assessed under the regu permit process?	
Can local planning policies be considered?	
Deciding an application	29
Who decides a VicSmart application?	
What timeframes apply to deciding a VicSmart application?	29
How is the 10 business days calculated?	
Can a VicSmart application be decided after an application for review has been lodged?	
Review rights	.30
A streamlined VCAT process for VicSmart applications	30
Information required for VCAT	30
What matters will be considered by VCAT?	3
Resolving disputes over classifying an application as	
VicSmart	3
Other statutory processes	32
Amending an application	
Amending a permit	32
Secondary consents	32
Applications to VCAT to amend a permit	32
Matters specific to certain VicSmart applications	33
How does VicSmart work with a requirement for a cultur heritage management plan?	al 33
Mandatory conditions for subdivision	33
Estimating the cost of buildings and works in non- residential zones	34
What is the VicSmart process for SBO applications wher Melbourne Water is the referral authority?	
When is approval from Melbourne Water not required?	
Car parking	
Other supporting information	36

#### Introduction

VicSmart is a simple and fast planning permit process for straightforward applications.
This guide assists councils, planners and practitioners to understand and implement VicSmart and outlines:

- VicSmart's legislative and planning framework
- the classes of VicSmart application
- how the VicSmart assessment process operates.



#### VicSmart – a faster permit process

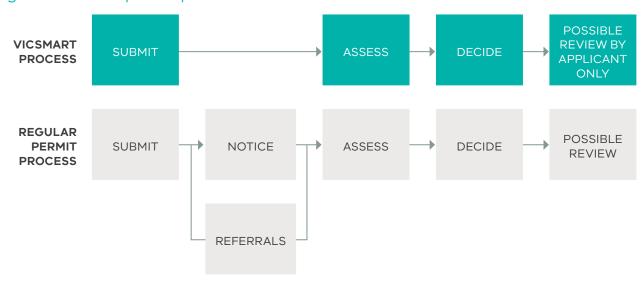
The VicSmart permit process:

- provides a standard statewide process for assessing applications in 10 days
- ensures timely and efficient processing of straightforward, low-impact applications
- ensures the level of assessment is proportional to the nature of the proposal
- reduces the regulatory and administrative burden for simple applications
- provides certainty to applicants and councils about the information required and the matters to be considered when making a decision.

With the introduction of VicSmart into the Victorian planning system, two permit processes apply in Victoria – VicSmart and the regular permit process.



Figure 1: The two permit processes






#### Key features of VicSmart

Key features of the VicSmart permit process are:

- A decision is expected to be made within 10 business days.
- Classes of VicSmart application are specified in the planning scheme.
- An applicant is expected to submit all necessary information with the application including any referral authority approval before lodging the application with council.
- Applications are exempt from advertising.
- The application is only assessed against specific pre-set decision guidelines.
- Council can request further information if necessary.
- The Chief Executive Officer (CEO) of the council or a delegate will decide the application.
- An applicant has a right of review to the Victorian Civil and Administrative Tribunal (VCAT).



#### Differences between the two permit processes

While the VicSmart and regular permit processes are 'merit' assessments, the processes differ in some important ways.

VicSmart has fewer steps than the regular permit process and it involves a more tightly focused planning assessment. The differences between the two processes are summarised below.

#### Key differences

Steps	Regular permit process	VicSmart process
Requesting further information under s.54 of the Act	If the request is made within 28 days of receiving the application, the statutory clock stops and returns to zero when the information is received.	If the request is made within five days of receiving the application, the statutory clock stops and returns to zero when the information is received.
Giving notice of the application under s.52 of the	Yes.	No.
Act	If the responsible authority considers giving notice is necessary.	The giving of notice is not required.
Referring the application under s.55 of the Act	Yes.	No.
under 5.33 of the Act	If required, the applicant can submit written consent with the application or council can refer the application after it has been received.	If required, written consent from a referral authority must be submitted with the application.
Matters to be considered when assessing the application	Full assessment against the requirements of s.60 of the Act, PPF, MPS and local provisions.	Only assessed against the VicSmart decision guidelines.
Deciding the application	Council (or delegate).	Chief Executive Officer (or delegate).
Third party review rights	Yes.	No.
	Unless specifically exempt in the planning scheme.	Only an applicant has a right of review.
Applicant review against failure to decide	60 calendar days after lodgement.	10 business days after lodgement.
railare to decide	Applicant may apply for a review if no decision is made within time.	Applicant may apply for a review if no decision is made within time.

#### Legislative framework for VicSmart

## The Planning and Environment Act 1987

The Planning and Environment Amendment (VicSmart Planning Assessment) Act 2012 came into effect on 20 May 2013 to allow a streamlined permit process to be set up in planning schemes for straightforward, low-impact development proposals.

The Planning and Environment Act 1987 (the Act) enables planning schemes to set out a different procedure for classes of application where:

- the notice requirements of section 52(1) of the Act do not apply
- third party review rights in section 82(1) of the Act do not apply
- some decision making considerations in sections 60(1) and 84B(2) of the Act do not apply
- the Chief Executive Officer (CEO) of the municipal council or delegate is the responsible authority for the application.

# The Planning and Environment Regulations 2015

The Planning and Environment Regulations 2015:

- prescribe a time of 10 business days after which an application for review of a failure to grant a permit for a VicSmart application may be made under section 79 of the Act. This means an applicant may apply to VCAT for a review if the council CEO or delegate fails to make a decision on a VicSmart application within 10 business days
- prescribe a time of five business days within which the responsible authority may require further information and stop the statutory clock. The clock 'restarts' at zero from the time the requested information is given to the responsible authority
- require the responsible authority to specify in the planning register whether an application is a VicSmart application.

The prescribed times for an applicant to apply for a review of a refusal, conditions in a permit and extension of time requests are the same as those for a regular permit application.



#### The VicSmart planning provisions

The VicSmart planning provisions form part of the *Victoria Planning Provisions* and are included in every planning scheme.

Zones, Overlays and Particular Provisions and Clause 59 set out the VicSmart assessment process, the classes of application that must be determined by the VicSmart process, and the information requirements and decision guidelines for each class of application.

- Clause 71.06 sets out the planning assessment process for VicSmart applications.
- Zones, Overlays, Particular Provisions and the schedule to Clause 59 set out:
  - the classes of VicSmart application
  - the relevant provision of Clause 59 that contains the information requirements and decision guidelines that apply to each class of VicSmart application.
- Clauses 59.01 to 59.14 and the schedule to Clause 59.16 set out the information requirements and decision guidelines for each class of VicSmart application.

## The VicSmart planning provisions

#### Clause 71.06 – Operation of the VicSmart assessment process

Clause 71.06 sets out:

- the criteria for when an application is a VicSmart application
- the operational provisions for the VicSmart assessment process.

In particular, the clause:

- exempts a VicSmart application from:
  - the notice requirements of section 52(1) of the Act
  - the matters a responsible authority must consider in sections 60(1)(b), (c), (e) and (f) and (1A) (b) to (h) and (j) of the
  - the requirements for the granting of a permit if there are objectors under sections 64(1), (2) and (3) of the Act
  - third party rights for a review under section 82(1) of the Act
  - the matters VCAT must take into account in sections 84B(2)(b) to (ja) of the Act
- requires a VicSmart application to be submitted with the relevant information listed in Clause 59 and the schedule to Clause 59.16
- sets out the matters to be considered by the responsible authority in deciding a VicSmart application.

## Classes of VicSmart application

#### Zones, Overlays and Particular Provisions

Zones, Overlays and Particular Provisions list classes of VicSmart application. These classes are set by the Minister for Planning in the *Victoria Planning Provisions* and cannot be varied by a council.

Zones, Overlays and Particular Provisions also direct the council and applicant to the appropriate Clause 59 provision that sets out the information requirements and decision guidelines for each class of application.

#### Clause 59.15 – Local VicSmart applications

A council may also specify local classes of VicSmart application for any class of application in a zone, overlay or particular provision in the planning scheme. The local VicSmart applications will be listed in the schedule to Clause 59.15.

### Information and assessment criteria

#### Clause 59 – for VicSmart applications listed in a Zone, Overlay or Particular Provision

Clauses 59.01 to 59.14 set out the information requirements and decision guidelines for VicSmart applications listed in Zones, Overlays and Particular Provisions. The same requirements apply in every planning scheme.

These clauses cannot be locally varied.

The information requirements and decision guidelines have been individually tailored to the nature of the proposed development and the reason why a permit is required.

A council officer cannot ask an applicant to provide more information than is listed in Clause 59. However, the council officer may waive or reduce the required information if satisfied the application can be assessed without the information.

#### Clause 59.16 – for local VicSmart applications

Clause 59.16 enables a council to set out information requirements and decision guidelines for a local VicSmart application.

Council can specify new information requirements and decision guidelines for each local VicSmart class of application in the schedule to Clause 59.15, or it can use the information requirements and decision guidelines specified in Clauses 59.01 to 59.14.

A council officer cannot ask an applicant to provide more information than is listed in Clause 59 or in the schedule to Clause 59.16. However, a council officer may waive or reduce the required information if they are satisfied they can assess the application without the information.

#### Responsible authority for VicSmart applications

The schedule to Clause 72.01 in planning schemes specifies the Chief Executive Officer of the relevant municipal council as the responsible authority for considering and determining VicSmart applications in accordance with Part 4 of the Act.

#### Identifying a VicSmart application

Identifying a VicSmart application is no different from identifying other kinds of applications in the planning scheme. It requires some understanding of how the planning scheme works and the various permit triggers that apply to a proposal.

Many applicants may be unfamiliar with planning processes and the planning scheme. Councils will need to introduce business practices if they have not already done so to assist them to identify VicSmart applications both at pre-application advice and at lodgement to ensure the requirements of VicSmart are met.

A variety of guides, information sheets and checklists are available to support applicants and councils.

## When is an application a VicSmart application?

An application is a VicSmart application if:

- the application is in a class or classes of VicSmart application specified in a Zone, Overlay, Particular Provision or the schedule to Clause 59.15
- a permit is required only under the provisions of the planning scheme that are specified as a VicSmart application, and not under any other provision of the planning scheme
- any permit issued will not result in a breach of a registered restrictive covenant
- where referral is required under Clause 66, the application:
  - has been considered by the referral authority within three months prior to the application being made to the responsible authority;
  - the referral authority has stated in writing that it does not object to the granting of the permit for the proposal.

If a referral authority objects to the granting of the permit, the application is not a VicSmart application and will be subject to the regular permit process.

## Summary of VicSmart classes of application

The classes of VicSmart applications and requirements listed in Zones, Overlays and Particular Provisions are summarised in the table below.

The VicSmart classes are described by type of application, various criteria that must be met and the provision that triggers a permit.

The classes and requirements are summarised in the following table.

Type of application	Criteria (all must be met)	Permit requirement	Where this applies
Subdivision			
Subdivide land to realign	The area of either lot is reduced by less	Clause 32.03-3	All residential zones
the common boundary	than 15 per cent;	Clause 32.04-4	All industrial zones
between two lots	The general direction of the common	Clause 32.05-5	All commercial zones
	boundary does not change, and	Clause 32.07-3	
	If the land is in a rural zone, each new lot is at least the area specified for the land	Clause 32.08-3	All rural zones
	in the zone or the schedule to the zone.	Clause 32.09-3	Capital City Zone
		Clause 33.01-3	Docklands Zone
		Clause 33.02-3	Special Use Zone
		Clause 33.03-3	Comprehensive
		Clause 34.01-3	Development Zone
		Clause 34.02-3	Priority Development
		Clause 35.03-3	Zone
		Clause 35.04-3	Activity Centre Zone
		Clause 35.05-3	Environmental
		Clause 35.06-3	Significance Overlay
		Clause 35.07-3	Special Building Overlay
		Clause 35.08-3	
		Clause 37.01-3	Design and Development Overlay
		Clause 37.02-3	,
		Clause 37.04-3	Heritage Overlay
		Clause 37.05-3	
		Clause 37.06-3	
		Clause 37.08-4	
		Clause 42.01-2	
		Clause 42.02-3 Clause 43.01-1	
		Clause 43.01-1	
Subdivide land into lots	The buildings or car parking spaces	Clause 32.04-4	All residential zones
each containing an existing	have been constructed in accordance	Clause 32.04-4	(except the Low Density
building or car parking	with the provisions of the planning	Clause 32.07-3	Residential Zone)
space	scheme or a permit issued under the	Clause 32.08-3	All industrial zones
	scheme; and	Clause 32.09-3	All commercial zones
	An occupancy permit or a certificate of final inspection has been issued under	Clause 33.01-3	
	the Building Regulations in relation to	Clause 33.02-3	Special Use Zone
	the buildings within five years prior to	Clause 33.03-3	Comprehensive Development Zone
	the application for a permit for subdivision.	Clause 34.01-3	· ·
	Subdivision.	Clause 34.02-3	Capital City Zone
		Clause 37.01-3	Docklands Zone
		Clause 37.02-3	Priority Development
		Clause 37.04-3	Zone
		Clause 37.05-3	Activity Centre Zone
		Clause 37.06-3	Environmental
		Clause 37.08-4	Significance Overlay
		Clause 42.01-2	Special Building Overlay
		Clause 42.02-3	Heritage Overlay
		Clause 43.01-1	Design and Development
		Clause 44.05-2	Overlay

Type of application	Criteria (all must be met)	Permit requirement	Where this applies
Subdivision			
Subdivide land with an approved development into two lots	<ul> <li>The construction of a building or the construction or carrying out of works on the land has been approved under the planning scheme or by a permit issued under the scheme and the permit has not expired; and</li> <li>The construction or carrying out of the approved building or works on the land has lawfully started; and</li> <li>The subdivision does not create a vacant lot.</li> </ul>	Clause 32.04-4 Clause 32.05-5 Clause 32.07-3 Clause 32.09-3 Clause 33.01-3 Clause 33.02-3 Clause 33.02-3 Clause 34.01-3 Clause 34.02-3 Clause 37.01-3 Clause 37.02-3 Clause 37.04-3 Clause 37.05-3 Clause 37.06-3 Clause 42.01-2 Clause 42.01-2 Clause 43.01-1 Clause 44.05-2	All residential zones (except the Low Density Residential Zone) All industrial zones All commercial zones Special Use Zone Comprehensive Development Zone Capital City Zone Docklands Zone Priority Development Zone Activity Centre Zone Environmental Significance Overlay Special Building Overlay Heritage Overlay Design and Development Overlay
Subdivide land into two lots in a rural zone	Each new lot is at least the area specified for the land in the zone or the schedule to the zone.	Clause 35.03-3 Clause 35.04-3 Clause 35.05-3 Clause 35.06-3 Clause 35.07-3 Clause 35.08-3	All rural zones

Type of application	Criteria (all must be met)	Permit requirement	Where this applies
Building and works in zon	es		
Construct an outbuilding, extend a dwelling or make structural changes to a dwelling	<ul> <li>The minimum garden area for a lot in the General Residential Zone or Neighbourhood Residential Zone is met; and</li> <li>The development does not exceed a building height of 5 metres; and</li> <li>The development is not visible from the street (other than a lane) or a public park; and</li> <li>The development meets the following standards of Clause 54: A10 Side and rear setbacks, A11 Walls on boundaries, A12 Daylight to existing windows, A13 North-facing windows, A14 Overshadowing open space, A15 Overlooking.</li> </ul>	Clause 32.04-5 Clause 32.05-6 Clause 32.07-4 Clause 32.08-5 Clause 32.09-5	Mixed Use Zone Township Zone Residential Growth Zone General Residential Zone Neighbourhood Residential Zone
Construct or extend a front fence within 3 metres of a street	None	Clause 32.04-6 Clause 32.05-6 Clause 32.05-7 Clause 32.07-5 Clause 32.08-5 Clause 32.08-6 Clause 32.09-5 Clause 32.09-6	All residential zones (except the Low Density Residential Zone)
Construct a building or construct or carry out works (except in residential and rural zones)	The estimated cost does not exceed:  \$1,000,000 in an industrial zone  \$500,000 in other applicable zones; and  The land is not within 30 metres of land (not a road) which is in a residential zone. (This does not apply in a Capital City Zone or Docklands Zone); and  Must not be for a purpose listed in the table to Clause 53.10; and  If the land is in a commercial or industrial zone, is not for a brothel or Adult sex bookshop.	Clause 33.01-4 Clause 33.02-4 Clause 33.03-4 Clause 34.01-4 Clause 34.02-4 Clause 37.01-4 Clause 37.02-4 Clause 37.04-4 Clause 37.05-4 Clause 37.06-4 Clause 37.08-5	All industrial zones All commercial zones Special Use Zone Comprehensive Development Zone Capital City Zone Docklands Zone Priority Development Zone Activity Centre Zone
Construct a building or construct or carry out works in residential zones	<ul> <li>The estimated cost does not exceed \$100,000; and</li> <li>The development is not associated with a dwelling; and</li> <li>The development complies with the following standards of Clause 54: A10 Side and rear setbacks, A11 Walls on boundaries, A12 Daylight to existing windows, A13 North-facing windows, A14 Overshadowing open space, A15 Overlooking.</li> </ul>	Clause 32.03-4 Clause 32.04-8 Clause 32.05-9 Clause 32.07-7 Clause 32.08-8 Clause 32.09-8	

Type of application	Criteria (all must be met)	Permit requirement	Where this applies
Building and works in zon	es		
Construct a building or construct or carry out works up to \$250,000 in some rural zones	<ul> <li>The land is not within 30 metres of land (not a road) which is in a residential zone; and</li> <li>The land is not used for Animal keeping, Intensive animal husbandry or Rural industry; and</li> <li>The works are not earthworks specified in the schedule to the zone</li> </ul>	Clause 35.03-4 Clause 35.04-5 Clause 35.05-5 Clause 35.06-5	Rural Living Zone Green Wedge Zone Green Wedge A Zone Rural Conservation Zone
Construct a building or construct or carry out works up to \$500,000 in some rural zones	<ul> <li>The works are not earthworks specified in the schedule to the zone; and</li> <li>For buildings and works associated with a Section 2 use the land is not</li> <li>used for Animal keeping, Intensive animal husbandry or Rural industry</li> <li>within 30 metres of land (not a road) which is in a residential zone.</li> </ul>	Clause 35.07-4 Clause 35.08-4	Farming Zone Rural Activity Zone
Buildings and works in ov	erlays		
<ul> <li>Construct a building or construct or carry out works for a carport, garage, pergola, verandah, deck, shed or similar structure.</li> <li>Construct a building or construct or carry out works for a rainwater tank.</li> </ul>	<ul> <li>The buildings and works must be associated with a dwelling; and</li> <li>For applications under the Salinity Management Overlay, the consent of the referral authority.</li> </ul>	Clause 42.01-2 Clause 42.03-2 Clause 44.01-1 Clause 44.02-1	Environmental Significance Overlay Significant Landscape Overlay Erosion Management Overlay Salinity Management Overlay
Construct a fence in an overlay	None	Clause 42.01-2 Clause 42.03-2 Clause 43.02-2 Clause 44.01-1	Environmental Significance Overlay Significant Landscape Overlay Design and Development Overlay Erosion Management Overlay
Remove, destroy or lop one tree	None	Clause 42.01-2 Clause 42.02-2 Clause 42.03-2 Clause 43.05-2	Environmental Significance Overlay Vegetation Protection Overlay Significant Landscape Overlay Neighbourhood Character Overlay

Type of application	Criteria (all must be met)	Permit	Where this applies
		requirement	
Buildings and works in a F	Heritage Overlay		
Demolish or remove an outbuilding (including a carport, garage, pergola, verandah, deck, shed or similar structure).	The outbuilding to be demolished or removed is not identified in the schedule to the overlay.	Clause 43.01-1	Heritage Overlay
Demolish or remove a fence.	The fence to be demolished or removed is not identified in the schedule to the overlay.	Clause 43.01-1	Heritage Overlay
Externally alter a non-contributory building.	The building is a non- contributory building.	Clause 43.01-1	Heritage Overlay
<ul> <li>External painting.</li> <li>Construct a fence.</li> <li>Construct a carport, garage, pergola, verandah, deck, shed or similar structure.</li> <li>Construct and install domestic services normal to a dwelling.</li> <li>Construct and install a non-domestic disabled access ramp.</li> <li>Construct a vehicle cross-over.</li> <li>Construct a domestic swimming pool or spa and associated mechanical equipment and safety fencing.</li> <li>Construct or display a sign.</li> <li>Lop a tree.</li> <li>Construct or install a solar energy facility attached to a dwelling.</li> <li>Construct and install an electric vehicle charging station.</li> <li>Construct and install services normal to a building other than a dwelling, including chimneys, flues, skylights, heating and cooling systems, hot water systems, security systems and cameras, downpipes, window shading devices, or</li> </ul>	None	Clause 43.01-1	Heritage Overlay

Type of application	Criteria (all must be met)	Permit requirement	Where this applies
Buildings and works in a [	Design and Development Overlay		
<ul> <li>Construct a building or construct or carry out works for a carport, garage, pergola, verandah, deck, shed or similar structure.</li> <li>Construct a building or construct or carry out works for an outdoor swimming pool.</li> </ul>	The buildings and works must be associated with a dwelling.	Clause 43.02-2	Design and Development Overlay
Construct a building or construct or carry out works up to \$500,000.	Must be in a commercial zone or a Special Use, Comprehensive Development, Capital City, Docklands, Priority Development or Activity Centre Zone.	Clause 43.02-2	Design and Development Overlay
Construct a building or construct or carry out works up to \$1,000,000.	Must be in an industrial zone.	Clause 43.02-2	Design and Development Overlay
Buildings and works in a N	Neighbourhood Character Overlay		
Construct a building or construct or carry out works for:  • a carport, garage, pergola, verandah, deck, shed or similar structure  • an outdoor domestic swimming pool or spa and associated mechanical equipment and safety fencing  • a rainwater tank.	The buildings and works must be associated with a dwelling.	Clause 43.05-2	Neighbourhood Character Overlay
Construct, demolish or remove a fence.	None	Clause 43.05-2	Neighbourhood Character Overlay
Demolish or remove an outbuilding (including a carport, garage, pergola, verandah, deck, shed or similar structure.	None	Clause 43.05-2	Neighbourhood Character Overlay
Buildings and works in a S	Special Building Overlay		
Construct a building or construct or carry out works	Consent of referral authority	Clause 44.05-1	Special Building Overlay

Type of application	Criteria (all must be met)	Permit requirement	Where this applies
Advertising signs			
Display a sign	<ul> <li>The sign is not within 30 metres of land (not a road) which is in a residential zone; and</li> <li>The sign is not a pole sign, a sky sign, a reflective sign, internally illuminated, floodlit, electronic or animated; and</li> <li>The total display size of the sign does not exceed ten square metres.</li> </ul>	Clause 52.05-1	All industrial zones All commercial zones Special Use Zone Comprehensive Development Zone Capital City Zone Docklands Zone Priority Development Zone Activity Centre Zone
Car parking reduction			
Reduce the required number of car parking spaces	By no more than ten car spaces	Clause 52.06-3	All zones Parking Overlay

#### Local VicSmart classes of application

Clause 59.15 allows a council to specify local classes of VicSmart applications.

Local VicSmart applications can be specified for any class of application in a zone, overlay or particular provision in the planning scheme.

Council can consider listing both existing permit triggers and any proposed new permit triggers as local VicSmart applications.

Clause 59.16 enables a council to set out the information requirements and decision guidelines for a local VicSmart application. In some cases, council can use the existing Clause 59 information requirements and decision guidelines for similar types of local VicSmart applications rather than preparing a new schedule to Clause 59.16.

A local VicSmart application cannot be used to add to the existing information requirements or decision guidelines for a VicSmart class of application listed in a Zone, Overlay or Particular Provision.

An amendment to the planning scheme is required to introduce a local VicSmart application.



#### Understanding the VicSmart permit triggers

# Do the VicSmart planning provisions trigger a permit?

The VicSmart planning provisions do not trigger the permit requirement for a VicSmart application. The permit requirement continues to be triggered in the zone, overlay or particular provision. VicSmart identifies which classes of application are subject to the new permit process when a permit requirement is triggered.

# What happens if a proposal falls into more than one class of VicSmart application?

A proposal can have more than one permit trigger that is classed as VicSmart and therefore fall into more than one class of VicSmart application.

Where a proposal falls into more than one VicSmart class of application, the information requirements and decision guidelines of each class apply.

For example, an application for a 1.8 metre front fence in a residential zone and a Heritage Overlay must meet the information requirements of both classes of VicSmart application – to construct a front fence in a residential zone and a fence in a Heritage Overlay.

The application must also be assessed against the decision guidelines in each VicSmart class of application.

## What happens if a permit trigger is not classed as VicSmart?

If an application requires a permit under a provision of the scheme where it is not identified as a VicSmart application, then the application cannot be assessed under the VicSmart process and the regular permit process will apply.

# Can an application with multiple permit triggers be split?

The nature of the proposal being assessed and the permit triggers will determine if an application can be split. An application cannot be split when approval of one part of a proposal necessitates consideration and approval of another part. Conversely an application could be split when the individual parts can be independently considered and approved.

For example, where a planning permit is required to extend a shop and reduce car parking, approval of the proposed extension is dependent on approval of the car parking reduction. Similarly the car parking reduction will involve considering the additional floor area proposed. Each component of the application cannot be assessed without considering the other. The application cannot be split.

However, an application could be split when the individual parts can be independently considered and are not interconnected. For example, in a Heritage Overlay where a planning permit is required for a fence and house extension, approval of the fence is not dependent on approval of the house extension. One may be assessed without considering the other. The application could be split.

### The VicSmart permit process

The VicSmart permit process involves four simple steps to a decision:

#### Prepare

Preferably, the applicant discusses the proposal with council to determine if VicSmart applies and what information is required to be submitted.

#### Submit

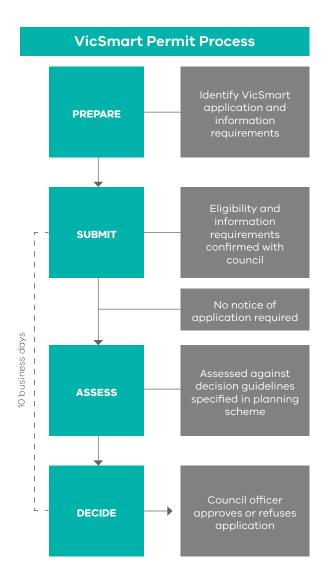
The application is submitted with the information specified in Clause 59 or in the schedule to Clause 59.16.


#### Assess

A council officer assesses the application against the decision guidelines specified in Clause 59 or in the schedule to Clause 59.16.

#### Decide

The Chief Executive Officer or delegate decides to approve or refuse the application.





#### Pre-application

The applicant may need assistance to lodge a VicSmart application. Pre-application advice, guides, and checklists are ways to help the applicant to submit a complete application.

Many councils provide advice on how they exercise their decision making on planning applications both as preapplication advice and in their guides. This practice should continue with VicSmart applications provided the advice does not add to the information requirements or decision guidelines specified in the VicSmart provisions.

### Pre-application discussions

Before lodging an application, an applicant should discuss the proposal with council to:

- determine whether the application is a VicSmart application
- identify the information requirements and decision guidelines that apply to the application
- consider whether any specialist advice is required prior to lodgement
- obtain any checklists or other information that will help the applicant to prepare the application.

Pre-application discussions help to ensure that an application is lodged with the right information to assist council officers to process the application within statutory time frames and avoid the need for further information requests.

#### VicSmart checklists

Checklists are available to assist applicants to prepare applications. The VicSmart checklists summarise general application requirements and the requirements related to each class of application.

Completing the relevant checklist will assist in ensuring that all the required information is submitted with an application.

Where a proposal falls into more than one VicSmart class of application, the information requirements of each class of application apply and the corresponding checklist should be completed. An application may need more than one checklist.

Each checklist includes notes referring to other checklists that may need to be completed.

#### Submitting an application

A completed application form, fee and the information listed in the VicSmart provisions and any other information required under section 47 of the Act must be submitted with an application.

A new application form is available to assist an applicant to lodge a complete application. A council can choose whether or not to use this new application form. The application form is available at:

planning.vic.gov.au/vicsmart

# What information must be submitted with an application?

Applicants must submit the right information at the start of the process. The information to be submitted with a VicSmart application is clearly listed in Clause 59 or in the schedule to Clause 59.16.

A council officer may waive or reduce the required information if they are satisfied that they can assess the application without it. A council officer cannot ask for more information than is listed in the VicSmart provisions.

The information relates to the nature of the development and the reason why a permit is required. The information required will vary depending on the proposal.

## Is there a different fee for VicSmart applications?

VicSmart applications are subject to a different application fee to regular planning permit applications. The VicSmart fee is proportional to the shorter application process and reflects the lower processing costs. The Planning and Environment (Fees) Regulations 2016 set out the VicSmart fees which vary, based on the cost of development.

#### Registering the application

#### The planning register

Only one planning application register will continue to operate. VicSmart applications are required to be recorded in the same register already kept by the responsible authority for applications as specified under section 49 of the Act.

The Planning and Environment Regulations require the responsible authority to detail in the register whether an application is a VicSmart application.

The register includes applications for which the council is the responsible authority as well as those for which an officer of the council is the responsible authority.

## Reporting VicSmart applications

Information on VicSmart applications will be collected and reported in the Planning Permit Activity Reporting System.

#### Information requirements

The information requirements and decision guidelines have been individually tailored to the nature of the proposed development and the reason why a permit is required.

Council officers decide the appropriate information requirements from those listed in the VicSmart provisions.

A council officer may waive or reduce the required information if satisfied the application can be assessed without it. However a council officer cannot ask for more information than is listed in the VicSmart provisions.

Checklists enable a council officer to quickly assess whether all the information has been received.

# What does a council officer do if the submitted information is inadequate?

If inadequate information is submitted with the application a council officer should contact the applicant directly and advise that without the information the application cannot be decided in 10 business days.

VicSmart applications can be subject to formal requests for further information under section 54(1) of the Act. The processes are the same as for a regular application however the prescribed time for the issue of a notice requesting further information is five business days of receiving the application.

The request for further information must be in writing setting out the information to be provided.

How does a formal request for further information affect the time an applicant can lodge a review against failure to decide?

If the formal request for further information is made within five business days of receiving the application:

- the statutory clock stops and rewinds to zero once the information is received
- the time for a review against failure to decide is calculated from when further information is received

If the request for further information is not made within five business days, the statutory clock does not stop and the time for review against failure to decide is calculated from when the application was received.



## Can a VicSmart application lapse?

If the request for further information is made within five business days of receiving the application, the request must also specify a date by which the information must be received.

An application lapses if the requested information is not provided by the date specified by the responsible authority. The lapse date must not be less than 30 days after the date of the notice requesting the information.

An application that has lapsed cannot be recommenced. It is important that applicants are made aware of the consequences of allowing an application to lapse.

If the request for further information is not made within five business days of receiving the application, the application cannot be lapsed.

# Can an applicant seek an extension of the time to provide information?

An applicant can apply to extend the date to provide information provided the request to extend the date is made before the lapsing date.

# How are disputes about information requests resolved?

Both the request for information and a refusal to extend the time to provide information can be reviewed. The review processes for information requests are the same as the regular application process.

## Must a certificate of title be provided?

A certificate of title has been included as an information requirement for each class of VicSmart application. A council officer determines whether a certificate of title is required given the nature of the proposal, the decision guidelines to be considered and the information required to allow the officer to make a decision.

In some circumstances it may be possible to decide the application without a certificate of title being provided.

# What if there is a registered restrictive covenant on the land?

VicSmart doesn't change any of the existing requirements regarding a registered restrictive covenant.

If the land is burdened by a registered restrictive covenant, an application must be accompanied by a copy of the covenant.

An application where anything authorised by the grant of a permit results in a breach of a registered restrictive covenant is excluded from being a VicSmart application.

#### What if there is a section 173 agreement or encumbrance other than a registered restrictive covenant on the land?

A landowner is obliged to meet the requirements of any section 173 agreement or encumbrance.

Where relevant, a section 173 agreement or an encumbrance can be considered in deciding a VicSmart application.

#### Referrals

#### How are referrals dealt with?

Some applications will require referral authority approval. There are two types of referral authority: a determining referral authority and a recommending referral authority. Clause 66 of the planning scheme identifies the type of referral authority for each kind of application that must be referred. Planning Practice Note 54: Referral and Notice Provisions explains this in more detail.

Where a VicSmart application has a referral requirement under Clause 66 the applicant must obtain the written consent (with or without conditions) of the referral authority before lodging the application with the council. They must submit the written consent and a copy of the approved plans with the application. The written consent of the referral authority must be obtained within three months prior to lodging the application.

If the applicant does not obtain this consent or the referral

authority objects, the application is not a VicSmart application and must be processed through the regular permit process.

This requirement only applies to referrals under Clause 66 and not internal referrals for specialist advice.

Applications under the Special Building Overlay (SBO) and Salinity Management Overlay (SMO) require referral under Clause 66.

The SBO is most common in Metropolitan Melbourne where Melbourne Water is specified as a determining referral authority. Melbourne Water has introduced a streamlined process to assess referrals for VicSmart applications which is outlined in How to Apply for a VicSmart Planning Permit Under the Special Building Overlay.

#### Notice to referral authority of permits, notices of decision and refusals

Under section 66 of the Act, the responsible authority must give a relevant referral authority notice of its decision under VicSmart as set out below.

#### Internal referrals

Internal referrals for specialist advice remain an important part of assessing VicSmart applications however they must be done expeditiously to achieve the statutory timeframe.

Some applications may benefit from specialist advice prior to lodgement and this can be identified at the pre-application stage.

Is notice to referral authorities given?			
	Determining referral authority	Recommending referral authority	
Copy of Permit	Yes	Yes	
Notice of Decision	No – Would not apply as VicSmart removes third party notice and review rights therefore no notice of decision can be issued.	Yes – If the responsible authority decided not to include a condition on the permit recommended by the recommending referral authority.	
Notice of Refusal	Yes	Yes – If the recommending referral authority recommended that a condition be included on the permit.	

#### Assessing the application

A VicSmart application is assessed against pre-set decision guidelines in the VicSmart planning provisions for that class of application. The decision maker will need to assess an application on its merits against these guidelines.

### What matters can be considered?

A council officer must assess a VicSmart application in accordance with the requirements of the VicSmart provisions. If there is any inconsistency between the requirements of the VicSmart provisions and another provision of the scheme, the VicSmart provisions prevail.

In deciding a VicSmart application, a council officer must only consider the decision guidelines specified in Clause 59.16 or the schedule to Clause 59.16 for the relevant class of application. In some cases the VicSmart decision guidelines enable a council officer to consider a relevant local plannina policy or the decision guidelines of a zone, overlay or particular provision. Under section 60(1A)(i) of the Act, a council officer is also able to consider any section 173 agreement affecting the land.

It is important to note that a council officer **cannot** consider any of the following matters:

- the decision guidelines of the relevant zone, overlay or particular provision if they are not specified in the VicSmart decision guidelines
- the decision guidelines in Clause 65
- any objections or submissions which it has received.

# Can a VicSmart application be assessed under the regular permit process?

If a proposal meets the criteria to be a VicSmart application, it must be assessed using the VicSmart process.

A council cannot choose to assess a VicSmart application using the regular permit process.

## Can local planning policies be considered?

Local planning policies can only be considered where they are specified in the decision guidelines of a VicSmart class of application.

The decision guidelines for a VicSmart heritage or advertising sign application enables a council officer to consider any relevant local planning policy. Similarly, the decision guidelines for a VicSmart tree removal or a fence application under an overlay refer to statements of significance included in the relevant overlay.

#### Deciding an application

## Who decides a VicSmart application?

All planning schemes nominate the CEO of the municipal council as the responsible authority for VicSmart applications.

Under section 188 of the Act, the CEO may delegate responsibility to decide a VicSmart planning application to other officers of the council. A model instrument of delegation is available at planning.vic.gov.au/vicsmart

# What timeframes apply to deciding a VicSmart application?

A decision should be made within 10 business days of receipt of an application. After 10 business days, an applicant will have a right of review for failure to decide.

There is no need to automatically approve or refuse an application after 10 business days.

## How is the 10 business days calculated?

The receipt of a completed application form is the trigger for calculating the elapsed days.

In calculating the elapsed days:

- The day of receipt is not included in calculating the period (section 44(1) of the Interpretation of Legislation Act 1984). That is, the 10 business days does not include the day of receipt.
- The time of receipt of an electronic communication at an electronic address designated by the addressee, is when the electronic communication becomes capable of being retrieved by the addressee at that address (section 13A of the Electronic Transactions (Victoria) Act 2000).
- Only business days are included and Saturdays, Sundays and public holidays (including half days) are excluded.
- The end day is included in calculating the period (section 44(2) of the Interpretation of Legislation Act 1984).

# Can a VicSmart application be decided after an application for review has been lodged?

Section 84 of the Act enables the responsible authority to decide an application after an application for review of the failure to grant the permit is made. However the permit or refusal must not be

Where a permit would have been granted, deciding an application before the VCAT hearing can expedite decision making and minimise attendance at VCAT.

If the responsible authority decides to grant a permit, they must advise the Registrar of VCAT immediately.

VCAT will then decide the appropriate course of action.



#### Review rights

An applicant's rights for a review at VCAT are the same as for a regular application. An applicant can apply for a review of:

- a requirement for more information
- a refusal to extend the time to provide information
- failure to grant a permit within the prescribed time
- a refusal to grant a permit
- conditions in a permit
- a refusal to extend the time to commence or complete a development or use.

A VicSmart applicant can also use sections 149(A) and 149(B) of the Act to seek a declaration from VCAT regarding the interpretation of the planning scheme and anything done by a responsible authority under the Act.

The VicSmart process exempts VicSmart applications from third party review rights under section 82(1) of the Act.

# A streamlined VCAT process for VicSmart applications

VCAT has established a process to streamline reviews for a VicSmart application.

VCAT will hear and determine a VicSmart application in the Short Cases List.

This will enable hearings and decisions on VicSmart matters to be made within a short timeframe.

Hearings in the Short Cases List will be held approximately four to six weeks after the date of lodgement of the application for review. The hearings should generally not take more than one hour.

The tribunal will endeavour to provide a decision at the conclusion of the hearing. Oral reasons will be provided. A site inspection is unlikely to be undertaken especially where the parties provide the tribunal with sufficient material in the form of photos, plans, aerial photos and the like, to convey accurate information about the site, its surrounds and the proposal.

### Information required for VCAT

A VCAT form has been developed to streamline an application for a review relating to a VicSmart application.

The VCAT form for a VicSmart application requires an applicant to submit all the information necessary for a review to be determined.

The information to be submitted by the applicant includes:

- a copy of the decision (if issued)
- all application documents and plans
- a copy of the covenant if the land is burdened by a registered restrictive covenant
- a copy of the written response from the referral authority if the application required referral under Clause 66 of the planning scheme
- a copy of the council officer's report, which should include details of the zoning and planning controls
- a calculation of elapsed days from when the permit application was lodged with the responsible authority (where the review is for a failure to decide within the prescribed time).

The applicant is required to serve a complete copy of the VCAT application and all the accompanying material on council once an application for review has been lodged with VCAT.

Upon receipt of the application for review, VCAT will advise council that a review has been lodged and the scheduled date of the hearing. Council officers will not be required to complete the information required under Practice Note 2: Information from decision makers.

It is important to note that an applicant must be given access to a free copy of the council officer report if the applicant intends to apply for a review to VCAT. This information is required by VCAT to ensure the planning controls specified are correct and to reduce council's workload to supply VCAT with the required information.

## What matters will be considered by VCAT?

The tribunal is required to consider the issues arising from the council officer's decision, requirements of the planning scheme, the decision guidelines set out in the VicSmart provisions, any relevant section 173 agreement and any matters that the council officer should have taken into account, rather than all the matters specified in section 84B of the Act.

Written submissions or other material should be concise and relevant and able to be read and addressed by the VCAT member and other parties within the time allocated for the hearing.

# Resolving disputes over classifying an application as VicSmart

In order to resolve a dispute about whether an application can be classified as, and processed under, VicSmart, two options are available:

- Sections 149(A) and 149(B) of the Act provide for declarations to be sought from VCAT regarding the interpretation of the planning scheme and anything done by a responsible authority under the Act.
- Alternatively, after 10 business days have elapsed an applicant can lodge a review at VCAT for failure to determine a VicSmart application. The first matter in dispute would be whether the application was classed as a VicSmart application or not.

In practice, an application for a minor matter is likely to be determined expeditiously by council even when there is a disagreement about its classification as VicSmart.

#### Other statutory processes

#### Amending an application

The process for amending a VicSmart application is the same as for a regular application and is set out in *Using Victoria's Planning System.* 

The amended application is taken to be the application for the purposes of the Act and to have been received on the day that the responsible authority received the request for the amendment.

If the amended application is within the scope of a VicSmart class, the VicSmart process applies. If the amended application is outside the scope of a VicSmart class, the application is processed under the regular permit process.

Where a regular application has been advertised, the application is subsequently amended, and the amended application is within the scope of a VicSmart class, the VicSmart process applies. Notice cannot be given of the amended application. Any objections received cannot be considered by the responsible authority when making its decision. A notice of decision cannot be issued and any objectors do not have a right of review.

In practice, if VicSmart applies it may be simpler for an applicant to lodge a new VicSmart application.

#### Amending a permit

An application to amend a permit is considered in the same way as an application for a permit and is set out in *Using Victoria's Planning System*.

If the application to amend a permit is within the scope of a VicSmart class, the VicSmart process applies regardless of whether the application was previously considered through the regular permit process.

Notice cannot be given of the amended permit application. Any objections received cannot be considered by the responsible authority when making its decision. A notice of decision cannot be issued and any objectors do not have a right of review.

If the application to amend a permit is outside the scope of a VicSmart class, the application would be processed under the regular permit application process.

#### Secondary consents

The processes for dealing with secondary consents have not been altered through the introduction of VicSmart.

## Applications to VCAT to amend a permit

The processes for dealing with applications to VCAT to amend a permit have not been altered through the introduction of VicSmart.

# Matters specific to certain VicSmart applications

# How does VicSmart work with a requirement for a cultural heritage management plan?

The requirements related to cultural heritage management plans are the same as for a regular application.

Many VicSmart classes of application are exempt from the requirements of the Aboriginal Heritage Regulations 2018. However some VicSmart classes of application will not be exempt from the requirements of the Regulations if undertaken in an area of cultural significance.

Under the Aboriginal Heritage Regulations 2018, where a cultural heritage management plan is required:

- the responsible authority cannot issue a planning permit until it receives a copy of an approved cultural heritage management plan
- a planning permit cannot be granted for an activity that is inconsistent with an approved cultural heritage management plan
- the period to decide the application is deemed not to commence until the decision maker receives a copy of the approved cultural heritage management plan.

### Mandatory conditions for subdivision

Mandatory conditions that must be applied to permits for subdivision are detailed at Clause 66.01 of the *Victoria Planning Provisions*. These conditions relate to the provision of telecommunication facilities, water supply, drainage, sewerage facilities, electricity, gas services and roads.

The table below summarises the requirements of Clause 66.01 and how they apply to various classes of VicSmart applications for subdivision.

	Do mandatory conditions apply?		
Class of VicSmart application	Conditions related to telecommunications	Conditions related to water supply, drainage, sewerage facilities, electricity, gas services and roads	
Boundary realignment	No	Yes, unless each lot contains an existing building	
Subdivision of existing building	No, if already connected to telecommunications	No	
Two lot subdivision of approved development under construction	Yes	Yes	
Two lot subdivision in a rural zone where each new lot meets the minimum lot size	No, if the responsible authority is satisfied that connection to telecommunication services is not warranted.	Yes	

# Estimating the cost of buildings and works in non-residential zones

The 'estimated cost of development' means the estimated cost of the development for which the permit is required, but does not include items such as land value, contingency fees or holding costs, consultant or architect fees, the value of any material to be extracted from the land as part of the use or development, development levies or contributions, or other items not directly related to the cost of construction or carrying out of the proposed buildings or works or subdivision.

Special attention should be paid to the words for which the permit is required. For example, the estimated cost of development could exclude internal alterations if no permit is required for these matters.

Source: VCAT application guide and Hotel Brighton Pty Ltd v Bayside CC [2012] VCAT 675 (23 May 2012).

# What is the VicSmart process for SBO applications where Melbourne Water is the referral authority?

For VicSmart applications under the SBO where Melbourne Water is the referral authority, Melbourne Water's consent to the proposal is required before a permit application can be lodged with council.

The applicant must obtain Melbourne Water's consent to the proposal within three months prior to submitting their application to council.

After considering the proposal, Melbourne Water will either:

- consent to the application with no conditions
- consent to the application with conditions
- object to the application.

When the applicant has received written approval from Melbourne Water, which will include a set of endorsed stamped plans, a VicSmart planning permit application can then be formally lodged at council. A copy of Melbourne Water's written consent together with a copy of the endorsed plans must be submitted to the council with the application along with the other required information set out in Clause 59.08.

If the applicant is unable to obtain Melbourne Water's consent or if Melbourne Water objects to the application, the application is not a VicSmart application and must be processed through the regular permit process.

Under the regular permit process, council will be required to formally refer the application to Melbourne Water. Once Melbourne Water formally objects to the planning permit under section 55 of the Act, review rights to VCAT will apply.

# When is approval from Melbourne Water not required?

Some councils have applied the SBO to council drains and VicSmart applications under this planning control do not require the consent of Melbourne Water. In these cases, an applicant will not be required to seek Melbourne Water's approval for the proposal before lodging their application with council.

The application for planning permit will be required to be accompanied by the information set out in Clause 59.08 with the exception of the referral authority's written consent.

#### Car parking

## When is a reduction of car parking requirements classed as VicSmart?

An application can only be a VicSmart application if all permit triggers are classed as VicSmart. If a permit is required to reduce a car parking requirement and a permit is required to use land or construct buildings and works that are not classed as VicSmart, then the proposal is not a VicSmart application.

Generally, an application to reduce car parking requirements will be processed under VicSmart if the application provides for:

- a change of use that is 'as of right' under Section 1 of the Table of Uses in the zone but requires approval for a reduction in car parking of up to ten car spaces; or
- buildings and works up to \$500,000 for an 'as of right' use in a commercial zone, Activity Centre Zone, Capital City Zone, Comprehensive Development Zone, Docklands Zone, Priority Development Zone or Urban Growth Zone, or up to \$1,000,000 in an industrial zone, and also requires approval for a reduction in car parking of up to ten car spaces.

# How is the requirement for the preparation of a car parking plan, design standards and construction standards met under VicSmart?

Where a VicSmart application is being made to reduce the car parking requirement or for buildings and works up to the applicable cost of development limit, the information required in a car parking plan at Clause 52.06-7 may be included in the plan submitted with the application. The provision of car parking must meet the design standards detailed in Clause 52.06-8 (unless the responsible authority agrees otherwise) and the construction standards of Clause 52.06-10.

Approving the plans accompanying a VicSmart application showing the car parking layout will also satisfy the requirement for a car parking plan under Clause 52.06-7. A separate car parking plan is not required.



## Other supporting information

VicSmart is supported by information tailored towards users of the system. The supporting information and target audience is detailed in the table below.

		Туре	Primary Target Audience	
	Title		Applicant	Planners and Practitioners
Provisions	The New VicSmart Planning Provisions	Statutory provisions		✓
Application Information	Applicant's Guide to Lodging a VicSmart Application	Guide	✓	
	How to Apply for a VicSmart Planning Permit Under the Special Building Overlay	Information sheet	✓	✓
	Checklists for VicSmart Applications	Checklist	✓	✓
	Planner and Practitioner Guide	Guide		✓
	VCAT Review Process for VicSmart	Information sheet	✓	✓
Business process tools	VicSmart application forms	Form	✓	✓
	Model officer report template	Template		<b>√</b>
	Template for delegation from CEO	Template		<b>√</b>
	Suggested Business Practices for Councils	Guide		✓
	Business process tools	Web-based tool		✓
All	VicSmart website www.planning.vic.gov.au/vicsmart	Website	✓	✓